
PMEX UPDATE





The scrip is trading below its 200 DMA. The RSI resides at 38.

Total.	GOLD	9233		SELL		
10s see.e	GOLD	RISK	Entry	Stoploss	Take Profit	
****	2,041.30	0.16%	2066 - 2064	2,072.8	2055 - 2038	

The scrip is trading above its 200 DMA. The RSI resides at 66.

CREDIT	PLATINUM	4		SELL	
PLATINUM	PLATINUIV	RISK	Entry	Stoploss	Take Profit
000000	934.8	0.14%	940.79 - 937.36	942.72	931.01 - 926.03


The scrip is trading above its 50 DMA. The RSI resides at 55.

COPPER	MINO	SELL				
COPPER	RISK	Entry	Stoploss	Take Profit		
3.85	-0.09%	3.8659 - 3.8569	3.89	3.8341 - 3.8166		


The scrip is trading below its 200 DMA. The RSI resides at 63.

DOW O		BUY	
DOW	Entry Entry	Stoploss	Take Profit
36,028 0.059	35889 - 35976	35,770	36090 - 36121


The index is trading above its 50 DMA. The RSI resides at 71.



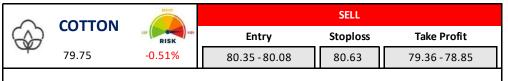
The scrip is trading below its 200 DMA. The RSI resides at 40.



The scrip is trading below its 50 MA (4-hourly). The RSI resides at 41.



The scrip is trading above its 200 DMA. The RSI resides at 70.



The scrip is trading below its 200DMA. The RSI resides at 44.



The index is trading above its 50 DMA. The RSI resides at 68.

PMEX UPDATE



NACDAO	METER	SELL				USD-JPY	HILLS	BUY		
NASDAQ	RISK	Entry	Stoploss	Take Profit	Take Profit		RISK	Entry	Stoploss	Take Profit
15,951	-0.22%	16046 - 15994	16,118	15864 - 15798		148.10	-0.06%	147.81 - 147.96	147.31	148.43 - 148.91
The index is trading above its 50 MA (4-hourly). The RSI resides at 68. The scrip is trading below its 50 DMA. The RSI resides at 42.										
FUD LICE	MESITOR		SELL			CDD LICD	813/10		SELL	
EUR-USD	LEW RISK NEE	Entry	SELL Stoploss	Take Profit		GBP-USD	LEN RISK	Entry	SELL Stoploss	Take Profit
EUR-USD 1.0907	0.19%	Entry 1.0937 - 1.0921		Take Profit 1.0881 - 1.0854		GBP-USD 1.2641		Entry 1.2664 - 1.2658		Take Profit 1.2611 - 1.2566

^{*} The risk meter is the graphical representation of the probability of the success of the trading signal.

Major Headlines

underwhelm

Oil prices extended losses on Friday, and looked set for a sixth straight week of declines, as voluntary oil output cuts agreed by OPEC+ producers fell short of market expectations. Brent crude futures for February fell 39 cents, or 0.5%, to \$80.47 a barrel by 0345 GMT. U.S. West Texas Intermediate crude futures fell 23 cents, or 0.3%, to \$75.73.. see more...

Gold prices perch at 6-month high as Fed pause bets grow

Gold prices rose slightly in Asian trade on Tuesday, sticking to a six-month high amid growing bets that the Federal Reserve The Japanese Yen (JPY) surrenders a major part of its Asian will not raise interest rates any further. Anticipation of a slew of economic readings this week also kept safe haven demand for the vellow metal upbeat, as markets awaited more. see more... less-hawkish comments by Bank of Japan. see more...

Oil prices set for sixth straight weekly fall as OPEC+ cuts Dow rallies to year's highest close, caps blockbuster month

The Dow Jones Industrial Average closed at its highest level since January 2022 as investors crossed the finish line of a banner month for stocks and viewed cooling inflation data as a harbinger of easing Federal Reserve monetary policy. The Dow was the clear outperformer, with a solid boost from earnings report. see more...

Japanese Yen surrenders modest intraday gains; USD/JPY GBP/USD trades higher around 1.2650 on hawkish BoE, weaker climbs back above 148.00 mark

session gains against the US Dollar (USD) and lifts the USD/JPY pair back above the 148.00 mark in the last hour. The recent

EUR/USD hovers around 1.0900 amid falling inflation, focus on ECB's Lagarde's speech

The EUR/USD pair hovers around the 1.0900 psychological mark after retracing from the multi-month high of 1.1017 during the early Asian trading hours on Friday. Falling inflation and a stagnant economy in the Eurozone fuel hopes that Salesforce (NYSE:CRM) on the heels of its consensus-beating interest rates could soon be cut. Nonetheless, the weaker US Dollar (USD) might cap the downside see more...

US Dollar

GBP/USD recovers its recent losses registered in the previous session, trading higher around 1.2650 during the Asian session on Friday. The GBP/USD pair strengthened on weaker US Dollar (USD) amid downbeat US Treasury yields.. see more...

ECONOMIC CALENDAR

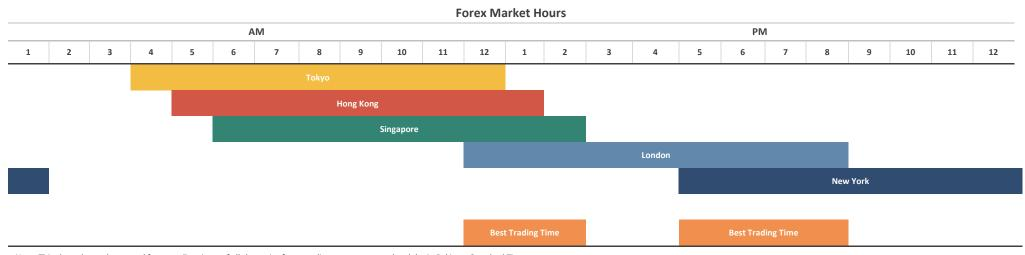


Event	Dates	Time	Currency	Importance	Actual	Forecast	Previous
Building Permits	27-Nov-23	6:00 PM	USD	High Volatility	1.498M	1.487M	1.471M
New Home Sales (Oct)	27-Nov-23	8:00 PM	USD	High Volatility	679K	721K	759K
				and the finite			
CB Consumer Confidence (Nov)	28-Nov-23	8:00 PM	USD	High Volatility	102.0	101	102.6
GDP (QoQ) (Q3)	29-Nov-23	6:30 PM	USD	High Volatility	5.2%	4.9%	2%
Crude Oil Inventories	29-Nov-23	8:30 PM	USD	High Volatility	1.609M		8.701M
					1.0031		0.701111
Manufacturing PMI (Nov)	30-Nov-23	6:30 AM	CNY	High Volatility		49.6	49.5
CPI (YoY) (Nov)	30-Nov-23	3:00 PM	EUR	High Volatility	2.4%	2.8%	3%
Core PCE Price Index (YoY) (Oct)	30-Nov-23	6:30 PM	USD	High Volatility	3.5%	3.5%	4%
Core PCE Price Index (MoM) (Oct)	30-Nov-23	6:30 PM	USD	High Volatility	0.2%	0.2%	0%
Initial Jobless Claims	30-Nov-23	6:30 PM	USD	High Volatility	218K	218K	209K
Pending Home Sales (MoM) (Oct)	30-Nov-23	8:00 PM	USD	High Volatility	-1.5%	-1.5%	1%
ISM Manufacturing PMI (Nov)	1-Dec-23	8:00 PM	USD	High Volatility		47.6	46.7
ISM Manufacturing Prices (Nov)	1-Dec-23	8:00 PM	USD	High Volatility		46.2	45.1
Fed Chair Powell Speaks	1-Dec-23	9:00 PM	USD	High Volatility			

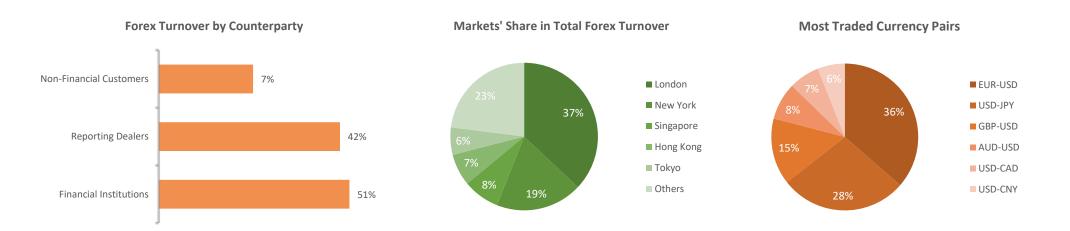
Source: Investing.com

FOREX MARKETS' STATISTICS





Note: This chart shows the normal forex trading times of all the major forex trading centers across the globe in Pakistan Standard Time.



Sources: ACPL Research, Forexmarkethours, Dailyfx, Ig

DISCLAIMER

This report has been prepared by Abbasi and Company (Private) Limited and is provided for information purposes only. Abbasi and Company (Private) Limited (ACPL) is engaged in brokerage business of commodities futures in Pakistan and to provide the trading/ execution facility on Pakistan Mercantile Exchange (PMEX). There is risk of loss in trading in derivatives (futures). The author, directors and other employees of Abbasi and Company (Private) Limited and its affiliates cannot be held responsible for any loss in trading. Futures; futures on margin carries a high level of risk and may not be suitable for all investors. The high degree of leverage can work against the investor/ traders. Before deciding to invest in Commodity derivatives, you should carefully consider your investment objectives, level of experience, and risk appetite. The possibility exists that you could sustain a loss of some or all of your initial investment and therefore you should not invest money that you cannot afford to lose. You should be aware of all the risks associated with futures trading in commodities and other financial products. We take no responsibility for any loss made in investment on any instruments through us. In any event Abbasi and Company (Private) Limited, its affiliates, agents will not be liable to anyone for any loss made or action taken for investment/ trading. Abbasi and Company (Private) Limited, its affiliates, directors and employees cannot be held responsible for any loss in trading due to any problem in connectivity; failure of system; technical problem in the software or any other reason whatever.

All the reports/ recommendations/ trading calls/ opinions are advisory in nature and contains the opinions of the author, which are not to be construed as investment advices. The author, directors and other employees of Abbasi and Company (Private) Limited and its affiliates cannot be held responsible for the accuracy of the information presented herein or for the results of the positions taken based on the opinion

Derivatives trading involve substantial risk. The valuation of the underlying may fluctuate, and as a result, clients may lose their entire original investment. In no event should the content of this research report be construed as an express or an implied promise, guarantee or implication by, or from, Abbasi and Company (Private) Limited that you will profit or that losses can, or will be, limited in any manner whatsoever. Past results are no indication of future performance. The information provided in this report is intended solely for informative purposes and is obtained from sources believed to be reliable. Information is in no way guaranteed. No guarantee of any kind is implied or possible where projections of future conditions are attempted. Investments in securities market are subject to market risks, read all the related documents carefully before investing.

All rights reserved by Abbasi and Company (Private) Limited. This report or any portion hereof may not be reproduced, distributed, or published by any person for any purpose whatsoever. Nor can it be sent to a third party without prior consent of Abbasi and Company (Private) Limited. Action could be taken for unauthorized reproduction, distribution, or publication.

The research analyst, primarily involved in the preparation of this report, certifies that (1) the views expressed in this report accurately reflect his/her personal views about the subject commodity/index /currency pair and (2) no part of his/her compensation was, is or will be directly or indirectly related to the specific recommendations or views expressed in this report.

DISCLOSURE

Following exchange rates are used to convert investment and profit values:

- USD/PKR: 285.3
- JPY/PKR: 1.94

To arrive at our Target Price, Abbasi & Company (Private) Limited uses following methods:

- Technical Analysis
- Fundamental Analysis

Furthermore, profit and returns are inclusive of all expenses including PMEX Fee, ACPL Fee & Sales Tax

RESEARCH DISSEMINATION POLICY

Abbasi & Company (Private) Limited endeavors to make all reasonable efforts to disseminate research to all eligible clients in a timely manner through either physical or electronic distribution such as email, fax mail etc. Nevertheless, all clients may not receive the material at the same time.

PREPARED BY

Haroon Abdul Razzaq Phone: (+92) 42 38302028 Ext: 116

Email: haroon@abbasiandcompany.com

RESEARCH DEPARTMENT

6 - Shadman, Lahore Phone: (+92) 42 38302028; Ext: 116, 117 Email: research@abbasiandcompany.com web: www.abbasiandcompany.com

HEAD OFFICE

6 - Shadman, Lahore Phone: (+92) 42 38302028 Email: support@abbasiandcompany.com web: www.abbasiandcompany.com